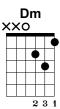
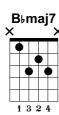
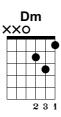
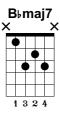
D minor chord progressions

Warm-up vamp

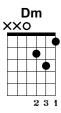


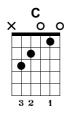


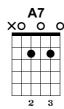




The non-diatonic A dominant chord wants to resolve to the D minor

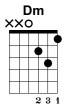


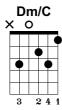


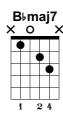


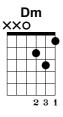


Progression with a descending bass line

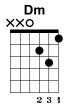


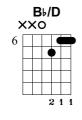




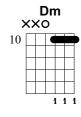


Using the open D-string as pedal point and including an alternative fingering for the Dm higher on the fretboard

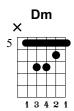


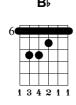


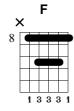


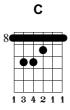


The D minor as bar chord with the bass on the 5th string



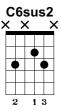


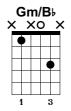


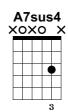


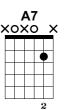
Using two shapes in different positions create chord voicings

Dm/A ×O ×










THIS MATERIAL IS PART OF THE CHORD TRAINING EBOOK



More info